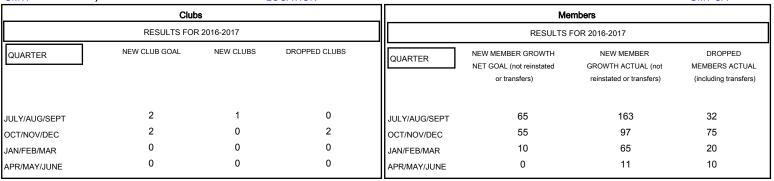


## MONTHLY MEMBERSHIP PROGRESS REPORT

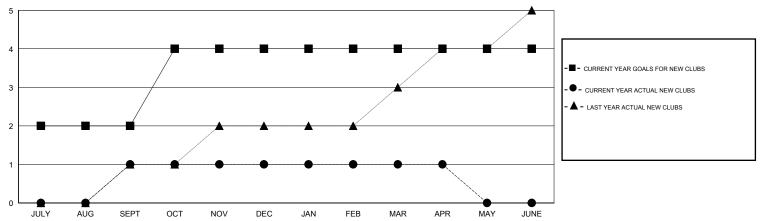
District 321B2

Results as of: 4/30/2017

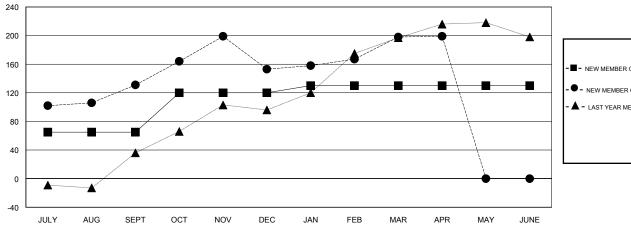




## GOALS AND ACTUAL NEW CLUBS CUMULATIVE



## GOALS AND ACTUAL MEMBERS CUMULATIVE



-■- NEW MEMBER GROWTH NET GOAL	
- ● - NEW MEMBER GROWTH ACTUAL	
- ▲ - LAST YEAR MEMBERSHIP ACTUAL	

DROPPED CLUBS: 2	
DROPPED MEMBERS	-
DECEASED	0
CLUB CANCELLED	36
OTHER	101
TOTAL	137

27 CLUBS OF 41 ADDED 1 OR MORE NEW MEMBERS	GENDER DISTRIBU MALE FEMALE	TION 1,005 (67.31%) 488 (32.69%)	
CLICK HERE FOR CUMULATIVE MEMBERSHIP DATA	TOTAL FAMILY UNIT MEMBERS		811
	FAMILY MEMBERS PAYING	HALF	457